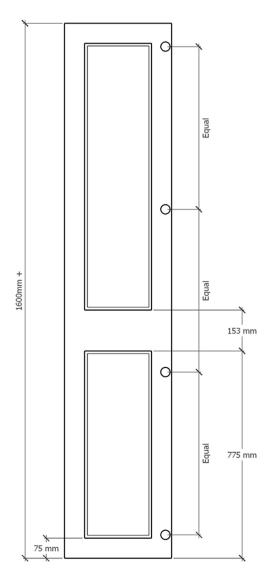
## **Bevelled Shaker - Technical Specification Sheet**



## **Door Information**

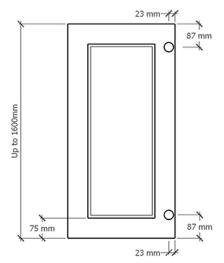
Door Thickness	21mm
Rail Width	75mm Inc moulding
<b>Moulding Width</b>	10mm
Panel Thickness	9mm

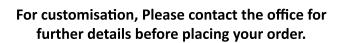
## **Midrail Information**

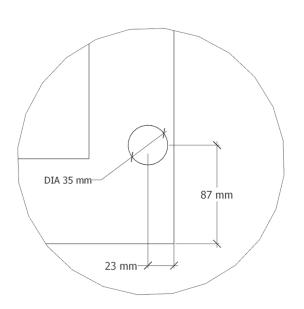
Midrail Information	Doors Under 1600mm (H) will have no midrail
	Doors Above 1600mm (H) will have 1 x midrail
Standard Midrail Position	775mm from the bottom of the door
Midrail Height	153mm
Customisation	Midrail positioned at custom height.

## **Hinge Information**

Тор	87mm from the top of door
Bottom	87mm from the bottom of door
Central	Equally Spaced
Spacing from Edge	23mm
Hole Diameter	35mm
Hinge Type	Cabinet hinges (supplied seperately)







N.B. Drawings not to scale